



Grant Thornton LLP 200-1633 Ellis Street Kelowna, BC V1Y 2A8

T +1 250 712 6800 F +1 250 712 6850

Auditor's Responsibilities for the Audit of the Financial Statements

Our objectives are to obtain reasonable assurance about whether the financial statements as a whole are free from material misstatement, whether due to fraud or error, and to issue an auditor's report that includes our opinion. Reasonable assurance is a high level of assurance, but is not a guarantee that an audit conducted in accordance with Canadian generally accepted auditing standards will always detect a material misstatement when it exists. Misstatements can arise from fraud or error and are considered material if, individually or in the aggrhe(o)1.8 (15the a)6.5 fr the a10.4 incou(o)1.8 d. ftr6.9 friaso.9 frinab(o)1.8 l10.4 in6.6 (o



OKANAGAN COLLEGE STATEMENT OF FINANCIAL POSITION AS AT MARCH 31, 2021

	March 31	
	2021	2020
Financial assets		
Cash and cash equivalents	\$ 23,110,829	\$ 26,681,150
Investments (note 2)	12,040,095	9,551,923
Accounts receivable (note 3)	1,661,673	3,040,767
Inventory for resale (note 4)	750,452	835,624
	37,563,049	40,109,464
Liabilities		
Accounts payable and accrued liabilities (note 5)	11,655,305	14,013,079
Long term debt (note 7)	2,856,305	3,057,557
Deferred revenues	12,872,520	12,370,024
Employee future benefit obligations (note 8)	11,891,000	11,799,800
Deferred contributions for tangible capital assets (note 9)	119,013,623	118,222,307
	158,288,753	159,462,767
Net debt	(120,725,704)	(119,353,303)
Non-financial assets		
Prepaid expenses	601,068	602,375
Tangible capital assets (note 6)	146,708,737	143,707,132
	147,309,805	144,309,507
Accumulated surplus (note 10)	\$ 26,584,101	\$ 24,956,204
Accumulated surplus is comprised of:		
Accumulated surplus	\$ 24,216,280	\$ 24,202,672
Accumulated remeasurement gains	2,367,821	753,532
	\$ 26,584,101	\$ 24,956,204
Commitments and contingencies (note 12)		
Approved on behalf of the Board:		
La Carrellana.		

President

Chair, Board of Governors

	Budget 2021	2021	2020
Revenue			
Government grants	\$ 63,816,809	\$ 64,321,331	\$ 63,680,357
Tuition and other fees	47,932,567	40,388,896	44,840,221
Ancillary service sales	5,418,798	2,316,463	5,058,337
Contract services	2,806,854	1,424,673	2,066,631
Other administration fees and sundry	577,100	1,047,557	1,393,795
Investment income	750,000	685,348	955,274
Post construction contributions for tangible capital assets	-	-	30,000
	5,509,605	5,667,963	5,606,566
	126,811,733	115,852,231	123,631,181
Expense(note 14)			
Instruction and academic support	71,045,541	64,354,654	69,540,665
Facility and institutional support	22,790,571	22,495,896	21,316,891
Enrolment management and student support	20,226,656	17,785,699	19,589,946
Ancillary operations	4,601,423	3,017,673	4,438,500
Amortization of tangible capital assets	8,008,115	8,045,274	7,867,314
Interest on long term debt	139,427	139,427	139,427
Loss on disposal of tangible capital assets	-	-	330,000
	126,811,733	115,838,623	123,222,743

Annual surplus

OKANAGAN COLLEGE STATEMENT OF REMEASUREMENT GAINS AND LOSSES FOR THE YEAR ENDED MARCH 31, 2021

	2021	2020	
Accumulated remeasurement gains, beginning of year	\$ 753,532 \$	1,392,605	
Unrealized gain (loss) on investments	1,804,310	(580,898)	
Realized gain on investments, reclassified to statement of operations	 (190,021)	(58,175)	
Net remeasurement gains (losses) for the year	1,614,289	(639,073)	
Accumulated remeasurement gains, end of year	\$ 2,367,821 \$	753,532	

OKANAGAN COLLEGE STATEMENT OF CHANGES IN NET DEBT FOR THE YEAR ENDED MARCH 31, 2021

	Budget 2021	2021	2020
	2021	2021	2020
Annual surplus	\$ -	\$ 13,608	\$ 408,438
Acquisition of tangible capital assets Amortization of tangible capital assets Loss on disposal of tangible capital assets	 (15,157,000) 8,008,115 -	(11,046,879) 8,045,274	(17,580,240) 7,867,314 330,000
	 (7,148,885)	(2,987,997)	(8,974,488)
Acquisition of prepaid expenses Use of prepaid expenses	 -	(601,068) 602,375	(602,375) 734,835
	 -	1,307	132,460
Net remeasurement gains (losses)	 -	1,614,289	(639,073)
Increase in net debt	(7,148,885)	(1,372,401)	(9,481,101)
Net debt, beginning of year	 (119,353,303)	(119,353,303)	(109,872,202)
Net debt, end of year	\$ (126,502,188)	\$ (120,725,704)	\$ (119,353,303)

	2021	2020
Net cash inflow (outflow) related to the following activities		
Operating activities		
Annual surplus	\$ 13,608 \$	408,438
Adjust for non-cash items:		
Realized gain on disposal of investments	(190,021)	(58,175)
Actuarial adjustment on long term debt	(8,367)	(68,466)
	(5,667,963)	(5,606,566)
Amortization of tangible capital assets	8,045,274	7,867,314
Loss on disposal of tangible capital assets	-	330,000
	2,192,531	2,872,545
Changes in non-cash working capital		
Accounts receivable	1,379,094	(515,570)
Prepaid expenses	1,307	132,460
Inventory for resale	85,172	(77,397)
Accounts payable and accrued liabilities	(2,357,774)	1,386,187
Deferred revenues	502,496	111,084
Employee future benefit obligations	91,200	(25,900)
	1,894,026	3,883,409
Capital activities		
Acquisition of tangible capital assets	(11,046,879)	(17,481,765)
Investing activities		

Purchase of investments(1,821(409)) c 000401 683157 0 \$()Tjc

OKANAGAN COLLEGE


Notes to the FC24[94 -19 outbreak a pandemic. The

to implement extraordinary measures tot**sle w**rogress of infections and to inancial markets. The College has deployed initiativ 4.024 0 Td ()Tj -0.009 Tc 0.009 Tw 0.193 0 Td [(a)-11.9(l)-9(s

tion 23.1 of the Budget Transparency and Accountability Act and its related regulations require the College to recognize government transfers for tangible capitals sets into revenue on the same basis as the related amortization expense. As these transfers do not contain stipulations that create a liability, Canadian public sector accounting standards would require these transfers fully recognized as revenue in the

1. SIGNIFICANT ACCOUNTING POLICIES (continued)

(d) Revenue recognition



1. SIGNIFICANT ACCOUNTING POLICIES (continued)


(e) Inventory for resale




(f) Non-financial assets



(g) Prepaid expenses



(h) Tangible capital assets




1. SIGNIFICANT ACCOUNTING POLICIES (continued)

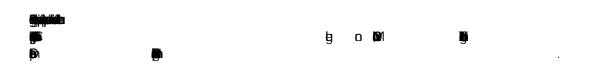
(i) Employee future benefits ₱



(j) Asset retirement doligations



(k) Budget figures



 $(i[(()-6.2(i8(i)5.1(gID\ 32\ >>BDi)5.1(o)(e)9.23\ >BDC\ /TT0\ 1\ Tf\ 1t1.277\ Tds(\ i4e)9r)-4.4.7(o)-6f(\ i)8.eatDs$

1. SIGNIFICANT ACCOUNTING POLICIES (continued)

(m) Liability for contaminated sites



4. INVENTORFOR RESEL

ďγ

J '					
			<u>2021</u>	<u> </u>	_
	6		\$ 1 739,909 10,5 <i>4</i> 3	\$ 9 1 8	
			\$1 750,452	\$ 8	
Ø	ħ	\$ 9			

6. TANGIBLE CAPITAL ASSETS

As at March	31, 2201							
	Land and improven		Buildings	Furniture and equipment	Computer equipment	Assets under construction	2021 Total	
Cost								
9	\$028	, 9	\$ 82 ,2	⊕ , ₹ , 9	\$ 9 , 6	\$1,99,69	24 , 9 00	
ĕ								
é	9		Ø	8 , 0 O	ø	ji)	9 0	
Þ		-	-		-	-	<u> </u>	
§	7 B	, 7	B	20 92	∌ , 9	Ø	22 83 , 3 4 0 0	
Accumulated	d Amortization							
(9)	,9 8	,Ø	6,22, 24	5,99,2	3 4 , 5	-	3,947,990	
i n	6	22	,3	£9. ,59	8 ,3	-	869,22 0	
6	9		49 ,3	5 2 0 5 3	41 99 ,99	-	74 9,370 ¹	5 , 4940.6(1>


6. TANGIBLE CAPITAL ASSETS

Assets under construction



Contributed tangible capitalssets

7. LONG TERM DEBT



(a) SinkinTj /TT1(t)2.7()]TJ -0.001(e)3(a)4 9,62,

8. EMPLOYEE FUTURE BENEFITS

(a) Pension benefits



- 8. EMPLOYEE FUTURE BENEFITS **∯**
 - (b) Employee future benefit obligation ▶


9. DEFERRED CONTRIBUTIONS AND IBLE CAPITAL ASSETS

iin **b b**



15.

16. FAIR VALUE OF FINANCIAL INSTRUMENTS



U